

# DC-9204E Innovation Manual Call Point

#### **Features**

- ♦ Alarm by pressing, reset by a special key.
- ♦ Plug-in structure.
- ♦ Standard: EN 54-11.

# Description

DC-9204E Innovation Manual Call Point (MCP) is non-addressable. It alarms by the output current. It can be simply connected to compatible conventional fire alarm system from various manufacturers. The MCP is suitable for public places. When there is a fire, pressing the frangible element on the MCP can send fire signal to fire alarm control panel.

# **Connection and Cabling**

Terminals on the MCP base are shown as Fig. 1 (unit: mm).

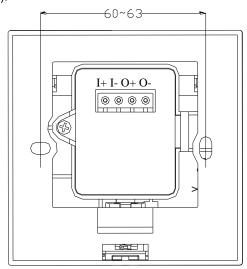


Fig. 1

I+, I-: Input signal, connecting with compatible control panel or the previous MCP.

O+, O-: Output signal, connecting with the next MCP.

### **Recommended Cabling**

0.5mm<sup>2</sup> or above fire cable, subject to local codes.



#### Installation

The MCP can be mounted in two ways: conduit embedded and surface mounting.

Surface Mounting: First install the back box into the wall using 4 screws, and then install the base onto the back box. Connect cables to corresponding terminals as described above. Hook the juts of the MCP body to the base, and then press the part below the frangible element to combine them completely, as shown in Fig. 2

Conduit Embedded: First install the base onto the back box, then connect the MCP body and the base followed instructions above, as shown in Fig. 3.

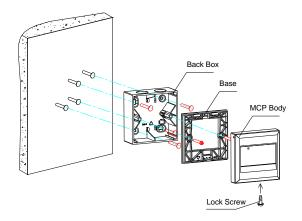


Fig. 2

30309265 Issue 1.03

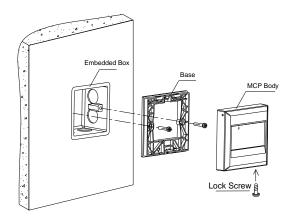


Fig. 3

# **Application**

Application of the MCP is shown in Fig. 4.

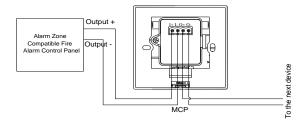


Fig. 4

Note: The call point cannot be directly connected to 24VDC power, or its internal components may be damaged. It must be connected to a compatible limited fire alarm control (28VDC/60mA max.).

#### Usage of the key

Vertically insert the key into the key-hole, and turn it clockwise, then push it with force. Turn the key back and pull it out when the frangible element is rebounded.

### WEEE Information



2012/19/EU (WEEE directive): Products marked with this symbol cannot be disposed of as unsorted municipal waste in the European Union. For proper recycling, return this product to your

local supplier upon the purchase of equivalent new equipment, or dispose of it at designated collection points.

# **Specification**

| -                               |  |
|---------------------------------|--|
| Operating<br>Voltage            | 24VDC (12VDC ~28VDC)   |
| Standby Current                 | 0mA  |
| Alarm Current                   | ≤30mA (equivalent resistance is 470Ω 1/2W)                                   |
| Indicator                       | Red. Illuminates after alarming.   |
| Type of Initiating<br>Part      | Reusable   |
| Initiating Mode                 | Pressing the frangible element manually                                      |
| Resuming Mode                   | Manually resumed by a special key  |
| Wiring                          | two-wire   |
| Class                           | Type A, indoors  |
| Ingress<br>Protection<br>Rating | IP43   |
| Environmental<br>Temperature    | -10°C∼+55°C  |
| Relative<br>Humidity            | ≤95%, non-condensing   |
| Material of<br>Enclosure        | ABS, red   |
| Dimension<br>(L×W×H)            | 87.1mm×87.1mm×58.5mm (with back box) 87.1mm×87.1mm×23.5mm (without back box) |
| Mounting Hole<br>Distance       | 60mm   |
| Weight                          | About 160g (with back box) About 107g (without back box)                     |

### **Limited Warranty**

**GST** warrants that the product will be free from defects in design, materials and workmanship during the warranty period. This warranty shall not apply to any product that is found to have been improperly installed or used in any way not in accordance with the instructions supplied with the product. Anybody, including the agents, distributors or employees, is not in the position to amend the contents of this warranty. Please contact your local distributor for products not covered by this warranty.

This Data Sheet is subject to change without notice. Please contact GST for more information or questions.

# Gulf Security Technology Co., Ltd.

No. 80, Changjiang East Road, QETDZ, Qinhuangdao, Hebei, P. R. China 066004

Tel: +86 (0) 335 8502434 Fax: +86 (0) 335 8502532

30309265