



A UTC Fire & Security Company



# Conventional Dual Heat Detector C-9103

# **Description**

C-9103 Conventional Rate of Rise and Fixed Temperature Heat Detector (hereinafter called the detector) checks ambient temperature with the sensitive feature of thermo-sensitive elements. With a built-in SCM, it's fixed with highly reliable fire judging program.

Special processing technology ensures its stable and reliable operation. Matching with P-9907 Active End of Line Unit, it can connect with compatible fire alarm controller to conduct the processing of detector signals.

#### **Features and Benefits**

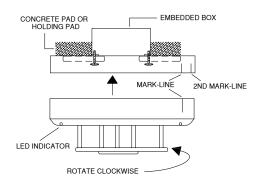
- 1. Listed to LPCB
- 2. Fixed Temperature and Rate of Rise Detection
- 3. Built-in Remote Indicator Output
- 4. Twin LED for 360° vision
- 5. Low profile design

#### **Technical Specifications**

- Standard: EN54:5
- Approval: LPCB, CE-CPD
- Operating Voltage: 24VDC(12VDC~28VDC)
- Standby Current: ≤60μA
- Alarm Current: 10mA≤I≤30mA
- Indicators: Red. Quiet in normal condition. Illuminates steadily in alarm.
- Remote indication output: Directly connecting with remote indicator (built-in 2kΩ resistor in series,). Quiet in normal condition. Illuminates steadily in alarm.
- Maximum Ripple Voltage:4V (peak-to- peak value)
- Alarm Clear:Instantaneous Power-off (5s Max., 2.5VDC Max.)
- Power up Time: ≤10s
- Action Temperature: 58°C
- Class: A1R
- Wiring: Polarized 2-core for detection zone cable.
  - Polarized 2-core for remote indicator.
- Operating Temperature: -10°C $\sim$ +50°C
- Relative Humidity: ≤95%, non condensing
- Ingress Protection Rating: IP33
- Material and Color of Enclosure: ABS, white (RAL 9016)
- Dimensions: Diameter: 100mm / Height: 58mm (with base)
- Mounting Hole Distance: 45mm∼75mm
- Weight: About 120g

#### **Detector Installation**

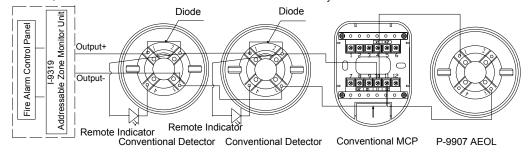
The detector should be installed in compliance with all local codes having a jurisdiction in your area or BS 5389 Part 1 and EN54. Before installation verify the proper wiring and base are firmly mounted to prevent detector damage before the installation. Point the detector in the base by the mark-line and secure the detector in that position by rotating it clockwise until it reaches the next mark line. Do not remove red plastic dust cover until the final handover is done.



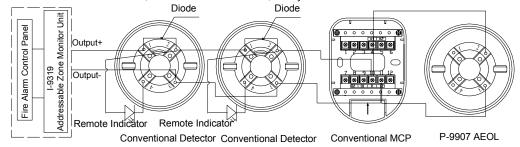
#### **Wiring and Connection**

1.When the detector is connected with conventional fire alarm control panel or I-9319 addressable zone monitor unit in series, if a P-9907 AEOL is connected to the end of output loop, a 1N5819 Diode should be connected to the detector base.

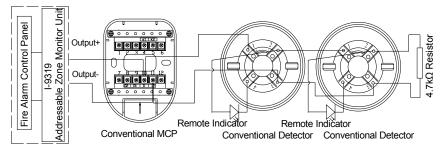
Used as the detector base, the AEOL is to install a conventional detector on it. The system connection is shown below:



When the AEOL is not used as the detector base, a cover should be added, the system connection is shown below:



2. When the detector is connected with conventional fire alarm control panel (those within the dotted line are equivalent to a conventional fire alarm control panel) or I-9319 Addressable zone monitor unit in series, if an end of line resistor is connected to the end of output loop, then no diode is connected to the detector base. The system connection is shown below:



Maximum 15 detectors can be connected in one zone. Cooperating with end of line device, the compatible panel can monitor the cable for open circuit and short circuit. Panel will report if any detector is removed. With the AEOL, the functioning of other device will not be affected by the detector removal.

# **Selection of Compatible Control Panel**

Compatible with all GST Conventional panel and GST Intelligent Fire Alarm Panels using Zone monitor module:

## **Ordering Information**



Part Number: C-9103

**Description:** Conventional Dual Heat Detector

Weight / Kg.: 0.123 Pack Qty. per Box: 100

## **Accessories**



Part Number: DZ-03

Description: Detector Base - EOLR

Weight / Kg.: 0.05 Pack Qty. per Box: 300



Part Number: DZ-03D

Description: Base with Diode AOL

Weight / Kg.: 0.05 Pack Qty. per Box: 300

MANUFACTURED IN ACCORDANCE WITH



